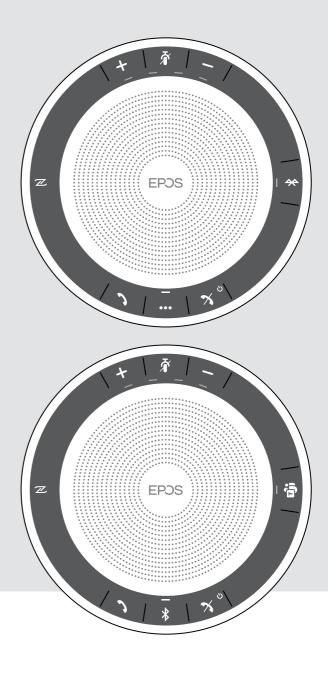
EPJS

EXPAND 30 | EXPAND 30T | EXPAND 40 Series

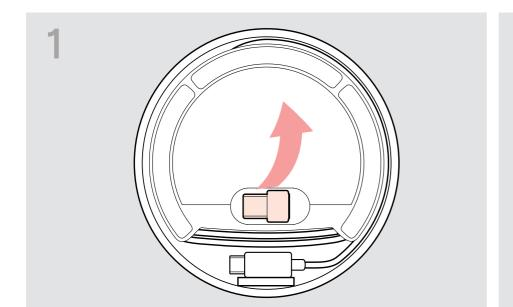
Battery Removal Guide

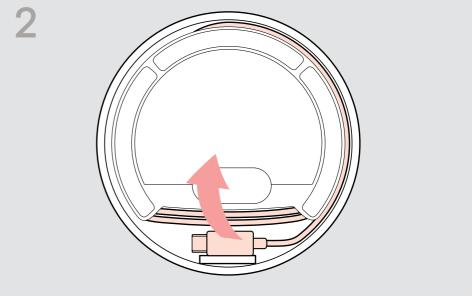


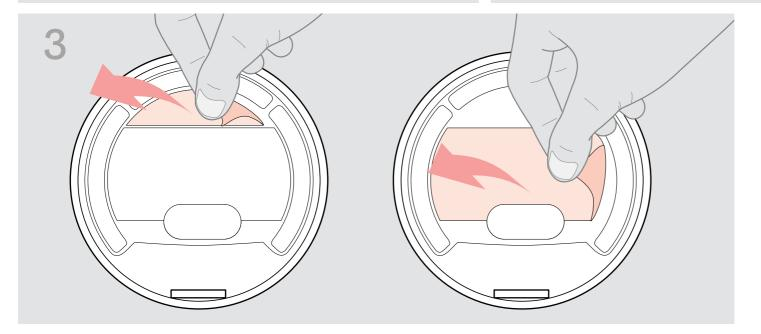
DSEA A/S

Kongebakken 9, DK-2765 Smørum, Denmark www.eposaudio.com Publ. O4/22, AO2

Battery Removal Guide



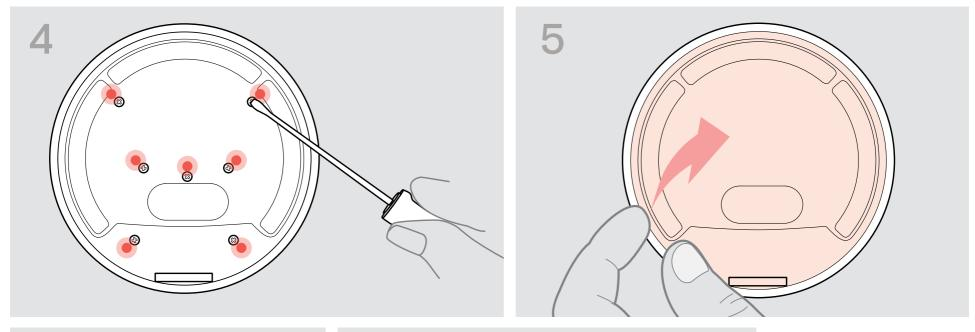


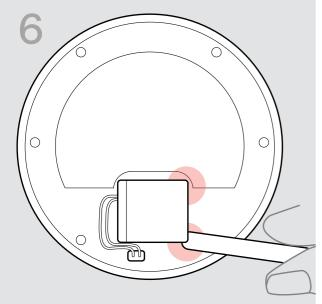


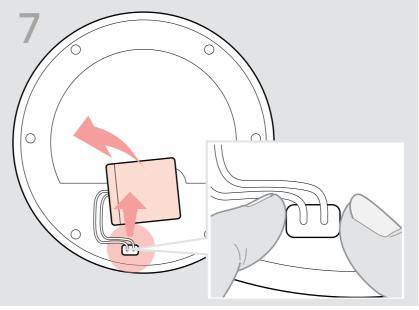
- 1. Remove the dongle.
- 2. Release the USB plug from the holder and unwind the cable.
- 3. Peel off the two bottom labels.



Battery Removal Guide







- **4.** Remove the 7 screws with a screwdriver.
- 5. Open the lid.
- 6. Use a plastic stick to unclench the rechargeable battery.
- 7. Unplug the connector and remove the rechargeable battery.

